

Prospect Capital Management Overview



Since 1988, Prospect Capital Management has invested in private debt and private equity investments across the United States, diversified across industries, companies, and investment strategies.

PROSPECT CAPITAL CORPORATION **HIGHLIGHTS**

Prospect Capital Management is the investment adviser to Prospect Capital Corporation (NASDAQ: PSEC), one of the largest business development companies in the industry. Prospect Capital has \$7.6B of total assets. Prospect Capital targets current income and long-term capital appreciation and, since 2004, over \$21B has been invested in a diverse portfolio of investments with a focus on middle market lending.¹

- 27% common stock OWNED BY MANAGEMENT AND **EMPLOYEES**
- LARGEST INSIDER OWNERSHIP IN THE **BDC INDUSTRY**
- **CONSISTENT SENIOR LEADERSHIP -**25-YEAR TENURE TOGETHER

Focused on Senior and Secured Loans

\$3.5 billion of common equity supports the preferred stock

PITAL MANAGEMENT

JOHN BARRY Chairman of the Board, CEO and Co-Founder

John Barry is Chairman and Chief Executive Officer of Prospect Capital Corporation (PSEC) and of Prospect Capital Management (PCM). John is Chairman of PCM's Investment Committee and has been an officer of PCM (and predecessors) since 1990.





BRIER ELIASEK President, COO, Board Director and Co-Founder

Grier Eliasek is President, Chief Operating Officer, a Board Director and Co-Founder of Prospect Capital Corporation, Chief Executive Officer of Priority Income Fund, Inc., and a Managing Director of PCM and Prospect Administration. Grier has served on the boards of directors of public and private companies.

DARIA BECKER Head of Administration

Daria Becker is Head of Administration and has over 35 years of financial and investment experience. She joined PCM in 1998. Daria oversees PCM's operations and finances.



CORPORATE CREDIT INVESTMENT GRADE RATINGS⁶



MORNINGTAR DBRS BBB (low)



BBB

KBRA KROLL BOND BBB-

Moody's Baa3

S&P Global BBB-

THE SERIES A1/A3/M1/M3 PREFERRED STOCK IS RATED BBB- BY EGAN-JONES AND BB BY S&P⁶ THE SERIES A4/M4 PREFERRED STOCK IS RATED BBB- BY EGAN-JONES AND NOT RATED BY S&P6 LOW CORRELATION **STRATEGIES**

intended to reduce risk and volatility

HIGHLY SELECTIVE

<2% of initially screened investments advancing to closing

LEVERAGE LIMITS

per 1940 Act asset coverage requirement of 150%²

DIVERSIFICATION

117 investments and exposure to 33 industries¹.



(RISTIN VAN DASK **Chief Financial Officer**

Kristin Van Dask is the Chief Financial Officer, Treasurer, Secretary, and Chief Compliance Officer of Prospect Capital

Corporation and has over 20 years of experience in finance, accounting, and financial reporting, including with business development company, closed-end fund, securitization, corporate, private partnership, and other structures.

Diverse Portfolio of Investments by Investment Strategy

MIDDLE MARKET LENDING

52% OF PORTFOLIO¹ This strategy invests in senior and secured loans to U.S. middle-market companies that need capital to grow, employ more people and bring products and services to market. Middle Market Lending by Prospect Capital and its BDC peers provides substantial benefits to the American economy, providing an alternative source of capital (from banks) for small and medium-sized companies. The rise of Middle Market Lending by BDCs is a direct result of Congress amending the Investment Company Act of 1940 in 1980 so that private capital could be raised more efficiently from retail and institutional investors and facilitate the vast middle market loan market. BDCs' investments are subject to public disclosure and transparency.

Middle Market Lending provides

SUBSTANTIAL BENEFITS to the American economy.

PROSPECT CAPITAL
CORPORATION HAS INVESTED

\$15.0B ACROSS 340
MIDDLE MARKET LOANS¹

THERE ARE CURRENTLY

69 MIDDLE MARKET LENDING
PORTFOLIO COMPANIES¹

COMPANIES IN OUR PORTFOLIO INCLUDE:

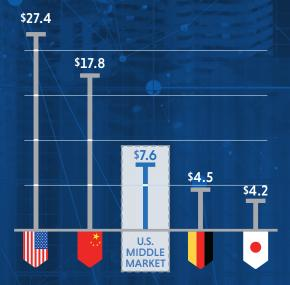




shiftkey

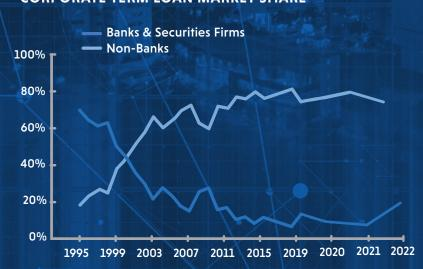
The U.S. middle market economy is vast and is comprised of about 200,000 BUSINESSES that make up roughly 33% of PRIVATE GDP

LEADING WORLD ECONOMIES (\$TN)



Source; National Center for the Middle Market, US Bureau of Economic Analysis, and The World Bank as of December 31, 2023.

CORPORATE TERM LOAN MARKET SHARE



Note: Financial data as of December 31, 2022 Source: Pitchbook LCD



MIDDLE-MARKET LENDING/BUYOUTS

19%
OF PORTFOLIO¹

This strategy is comprised of senior and secured loans plus control private equity to U.S. middle-market companies. This differentiated investment strategy generates current income (primarily from interest payments), as well as potential capital appreciation from the equity investment and any growth in business value. Prospect Capital controls each portfolio company's board and leverages its relationships with operating executives to provide further oversight and advice on important operating and strategic decisions. Prospect Capital has invested \$1.6 billion across 16 separate middle-market lending / buyout investments.¹

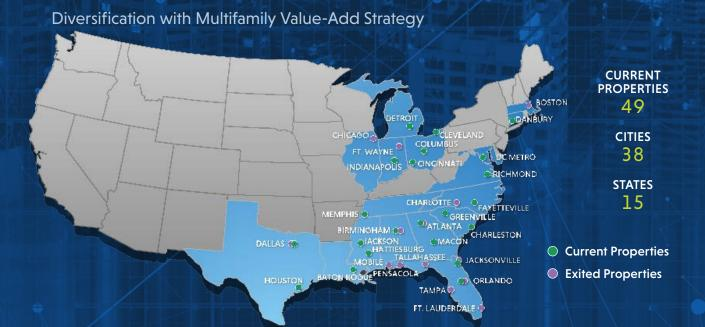
SUBORDINATED STRUCTURED NOTES

6% OF PORTFOLIO¹ This strategy invests in diversified pools of senior and secured loans to large U.S. companies, which loans primarily have a first lien on corporate assets of the borrower. Prospect Capital is a market-leading investor in the equity of Collateralized Loan Obligations. Prospect Capital has developed proprietary selection analytics to identify and evaluate top-performing management teams in this sector, which has been validated by consistent below market default rates. Prospect Capital has invested \$1.7 billion across 48 separate investments in this strategy.¹

REAL ESTATE

19%
OF PORTFOLIO¹

This strategy, through Prospect Capital's wholly-owned portfolio company National Property REIT Corp (NPRC), invests in fully developed Class B multifamily residential properties with value-add potential in secondary and tertiary markets. NPRC's investment objective is to generate high current income with potential capital appreciation, resulting in strong risk-adjusted returns. This strategy focuses on growing property-level earnings in an amount greater than market averages by adding value through post-closing capital spending on unit interiors and property amenities, as well as targeting operating expense efficiencies. NPRC has invested in 83 multifamily properties totaling 32,073 units and with an aggregate property value at investment of \$3.5 billion, of which 34 properties have been sold at a profit.¹



OTHER

3% OF PORTFOLIO¹ This strategy is comprised primarily of diverse pools of fixed income investments.

Benefits of Prospect Capital Preferred Stock

53.4% Loan-to-Asset-Value Leverage¹

There is a \$3.5B buffer of common equity subordinate to the Preferred Shareholders¹

Aligned Interests – management and employees own 27% of Prospect Capital's common equity¹





SENIOR POSITION

Preferred shareholders must receive 100% of their dividend payments prior to the common shareholders getting paid any of their dividend payments

DEFENSIVE BY DESIGN

Per 1940 Act - leverage is limited to 150% asset coverage²

Prospect Capital Preferred Stock

OFFERING SIZE

\$2.0 Billion

CAPITAL PRESERVATION

Stable Stated Value

\$25 per share

MINIMUM INVESTMENT

\$5,000

INVESTOR FOCUSED FEE STRUCTURE

- The fees and load are paid by the company
- Client account statements expected to reflect \$25.00 Stated Value

CURRENT DIVIDEND RATE⁹

6.65% annualized

(as of 11/05/2024) paid monthly

1-Month Term SOFR + 2.00%

(6.5% floor and 8.0% ceiling)

DIVIDEND REINVESTMENT PLAN

May reinvest dividends 5

TRANSPARENCY

- Prospect Capital's common stock is publicly traded (NASDAQ: PSEC)
- 5 Corporate Investment Grade Ratings⁶

INVESTOR RIGHTS

- Preferred shareholders always elect
 2 board members
- Voting rights equal to the common shareholder on other matters
- If dividend accumulates for 2 years, the preferred shareholders elect a majority of the board

ACCESS TO CAPITAL

Redemptions Permitted from Day 1 subject to limitations^{7&8}

 Redemption deadlines on the final business day of the month

Death Put®

(0% Redemption Fee)



We are proud of our long history of providing important capital to U.S. middle market businesses while delivering to our SHAREHOLDERS CONSISTENT RETURNS.

JOHN BARRY - Chairman of the Board, CEO and Co-Founder

Past performance is neither indicative nor a guarantee of future results.

- As of 9/30/2024, Loan-to-asset value leverage calculated as (Principal Debt Outstanding + Total Preferred Outstanding) / Total Assets.
- 2. Our "asset coverage" requirement (as defined under the 1940 Act) is limited to 150% (approximately a 2:1 debt to equity ratio).
- 3. As of 9/30/2024. Based on balance sheet amounts.
- Redemptions are permitted once per month with settlement up to 2 months later and are subject to limitations of (i) 2% per month of the outstanding Series A4 Shares and Series M4 Shares, in aggregate, as of the end of the most recent fiscal quarter, (ii) 5% per quarter of the outstanding Series A4 Shares and Series M4 Shares, in aggregate, as of the end of the most recent fiscal quarter, and (iii) 20% per annual redemption period (the then current fiscal quarter and the three fiscal quarters immediately preceding the then current fiscal quarter) of the outstanding Series A4 Shares and Series M4 Shares, in aggregate, as of the end of the most recent fiscal quarter, and that such capacity limitations are applied on an aggregated basis with redemptions following the death of a holder (whether of Series A4 or M4) as described in the prospectus supplement. Redemption capacity will be allocated on a pro rata basis based on the number of Series A4 Shares and Series M4 Shares submitted in the event that a redemption is oversubscribed. Right of holder to redeem Preferred Stock terminates upon listing of such Preferred Stock.
- The number of shares credited to investor accounts will be determined by dividing the total dollar amount of the distribution payable to stock holders by \$25.00. Available at Computershare and select participating custodians.
- Ratings current as of 11/8/2024. A credit rating is not a recommendation to buy, sell, or hold securities and is subject to revision or withdrawal at any time and without notice by the assigning agency. Each rating should be evaluated independently of any other rating, and investors should conduct thorough due diligence before investing. Moody's investment-grade credit ratings range from Aaa to Baa, and its high-yield credit ratings range from Ba to C. For S&P, Egan-Jones, Kroll, and DBRS, investment-grade credit ratings range from AAA to BBB, while high-yield credit ratings range from BB to C. High-yield is another name for non-investment-grade or junk.
- Series A4 shares are subject to a 5-year declining redemption fee (10%, 10%, 10%, 8%, 5%) as a percentage of the \$25.00 per share stated value of the Preferred Stock. Series M4 shares have a 180 day dividend recapture provision in year 1 and a 90-day dividend recapture in year 2 with zero thereafter. Prospect Capital may request that an investor purchasing Series M4 shares enter in an agreement pursuant to which such investor agrees not to redeem such purchased Series M4 shares for an agreed period of time. Right of holder to redeem Preferred Stock terminates upon listing of such Preferred Stock.
- We will have a discretionary right to limit the aggregate liquidation preference of Preferred Stock subject to redemption following the death of a holder that may be exercised in any calendar year to an amount equal to the greater of \$10 million or 5% of all Preferred Stock outstanding as of the end of the most recent calendar year. Accordingly, no assurance can be given that exercise of a redemption following the death of a holder for the desired amount will be permitted in any single calendar year. Death redemption of a series of Preferred Stock terminates upon listing of such Preferred Stock.
- Any return of principal and dividends are subject to the credit risk of the issuer and terms of the offering documents. Dividends are intended to be paid monthly as authorized by the Board of Directors. Example dividend rate based on 1-Month Term SOFR as of 11/1/2024. The minimum annualized dividend rate of the Series A4/M4 is 6.50% and the maximum annualized dividend rate of the Series A4/M4 is 8.00%.

Important Risk Factors to Consider

An investment in PSEC Preferred Stock involves certain risks, including the risk of a substantial loss of investment. You should carefully consider the information set forth in the "Risk properties of the investment of the inves Factors" section of the prospectus supplement and the prospectus for a discussion of material risk factors relevant to an investment in PSEC Preferred Stock, including but not limited to

- indebtedness we may incur could preclude the payment of dividends in respect of equity securities, including the Preferred Stock, under certain conditions.
- There is limited liquidity and no public trading market for the PSEC Preferred Stock and there is no guarantee that the Preferred Stock will be listed on a national securities
- \cdot The A1/A3 Shares and M1/M2/M3 Shares pay dividends at fixed rates and the Series A4 The AJ/A3 Shares and MJ/MZ/M3 Shares pay dividends at fixed rates and the Series A4 Shares and Series M4 Shares pay dividends at floating rates (subject to a minimum total dividend rate and a maximum total dividend rate). The market values of fixed income investments tend to vary inversely with changes in market yields. The market yields on securities comparable to the Preferred Stock may increase, which would likely result in a decline in the market value of the Preferred Stock if it were to be traded on a national securities exchange. Additionally, if interest rates rise, securities comparable to the Preferred Stock may pay higher dividend rates and holders of the Preferred Stock, if it were listed on a national securities exchange, may not be able to sell the Preferred Stock at the Stated Value on a national securities exchange and reinvest the proceeds at market rates. The Company may be subject to a greater risk of rising interest rates due to the current period of rising interest rates and high inflation. The Federal Reserve has aggressively raised interest rates in recent years, which is likely to drive down the prices of income or dividend-paying securities. There is a risk that interest rates may continue
- We will have a discretionary right to limit the aggregate Liquidation Preference of Preferred Stock subject to redemption following the death of a holder that may be exercised in any calendar year to an amount equal to the greater of \$10 million or 5% of all Preferred Stock outstanding as of the end of the most recent calendar year. Accordingly, no assurance can be given that exercise of a redemption following the death of a holder for the desired amount will be permitted in any single calendar year.

- The Preferred Stock will be subject to a risk of early redemption at our option and holders may not be able to reinvest their funds.
 Holders of the Preferred Stock will bear dividend risk. We may be unable to pay dividends on the Preferred Stock under some circumstances. In addition, the terms of any future reduction or withdrawal of the credit ratings would likely have an adverse effect on the market value of the relevant series of Preferred Stock. In addition, a credit rating does not eliminate or mitigate the risks of investing in the Preferred Stock.
 - Senior securities, including debt and preferred stock, expose us to additional risks, including the typical risks associated with leverage and could adversely affect our business, financial condition and results of operations.
 - Our obligations to pay dividends or make distributions and, upon liquidation of us, liquidation payments in respect of the Preferred Stock is subordinate to our obligations to make any principal and interest payments due and owing with respect to our outstanding debt
 - In the event we do not generate a total return from dividends and interest received and net realized capital gains in an amount at least equal to our distributions for a given year, we may return capital as part of its distribution. This would decrease the asset coverage per shares with respect to the Preferred Stock, which could adversely affect their liquidity or market prices.
 - Unlike the Series A1/A3 Shares and the Series M1/M2/M3 Shares, the Series A4 Shares and Series M4 Shares do not have a Holder Optional Conversion feature.
 - Floating rate securities have risks that conventional fixed rate securities do not.
 - Redemption of the Series A4 Shares and Series M4 Shares at the Holder's Option is limited. The aggregate amount of Holder Optional Redemptions by the holders of the Series A4 Shares and Series M4 Shares will be subject to redemption limits.

Summary of fees and expenses: We will be subject to the following fees and expenses as part of the offering: selling commissions, dealer manager fees, and other offering expenses. Investors should consider the investment objectives, risks, charges and expenses of the investment company carefully before investing. The prospectus supplement and the accompanying prospectus contain this and other relevant information. Investors should read the prospectus supplement and accompanying prospectus carefully before investing. Investors may obtain the prospectus supplement and accompanying prospectus from your sales representative or Preferred Capital Securities at (855) 330-6594.

FOR MORE OFFERING INFORMATION PLEASE CONTACT YOUR FINANCIAL ADVISOR

These and other risks may impact the company's financial condition, operating results, returns to its investors, and ability to make distributions as stated in the company's prospectus.

This material contains forward-looking statements relating to the business and financial outlook of Prospect Capital Corporation, that are based on the company's current expectations, estimates, forecasts, and projections, and are not guarantees of future performance. Actual results may differ materially from those expressed in these forward-looking statements, and you should not place undue reliance on any such statements. A number of important factors could cause actual results to differ materially from the forward-looking statements contained in this material. Such factors include those listed above, and those described in the "Risk Factors" section of the company's prospectus. Forward-looking statements in this material speak only as of the date on which such statements were made, and the company undertakes no obligation to update or revise any such statements whether as a result of new information, future events or otherwise

NEITHER THE SECURITIES AND EXCHANGE COMMISSION NOR ANY STATE SECURITIES COMMISSION HAS APPROVED OR DISAPPROVED ANY OFFERING OF PROSPECT CAPITAL CORPORATION, ANY REPRESENTATION TO THE CONTRARY IS A CRIMINAL OFFENSE.

THIS IS NEITHER AN OFFER TO SELL NOR A SOLICITATION OF AN OFFER TO BUY THE SECURITIES DESCRIBED HEREIN. AN OFFERING IS MADE ONLY BY THE PROSPECTUS. THIS MATERIAL MUST BE PRECEDED OR ACCOMPANIED BY A PROSPECTUS. YOU SHOULD READ THE PROSPECTUS IN ORDER TO UNDERSTAND FULLY ALL OF THE IMPLICATIONS AND RISKS OF THE OFFERING OF SECURITIES TO WHICH IT RELATES. AN INVESTMENT IN PSEC PREFERRED STOCK SHOULD BE MADE ONLY AFTER CAREFUL REVIEW OF THE PROSPECTUS. ALL INFORMATION CONTAINED IN THIS MATERIAL IS QUALIFIED IN ITS ENTIRETY BY THE TERMS OF THE PROSPECTUS. THE ACHIEVEMENT OF ANY GOALS IS NOT GUARANTEED.





Preferred Capital Securities, LLC (Member FINRA/SIPC) is the Dealer Manager for Prospect Capital Preferred Stock A4 and Stock M4

3290 Northside Parkway, NW Suite 800, Atlanta, GA 30327

Sales Desk: 855.330.6594